



MY WUDU BOOK



DARUSSALAM

GLOBAL LEADER IN ISLAMIC BOOKS



MY WUDÛ' BOOK



*A step-by-step guide to perfect
your child's Wudû' according
to the Qur'ân and the Sunnah.*

ALL RIGHTS RESERVED © جميع حقوق الطبع محفوظة

No part of this book may be reproduced or utilized in any form or by any means, electronic or mechanical, including photocopying and recording or by any information storage and retrieval system, without the written permission of the publisher.

Second Edition: September 2002

Supervised by:

ABDUL MALIK MUJAHID



OUR BRANCHES, AGENTS AND STOCKISTS

K.S.A. Riyadh: Darussalam Showroom: Tel 00966-1-4614483 Fax: 4644945 **Jeddah:** Darussalam Showroom: Tel & Fax: 00966-2-6807752 **Al-Khobar:** Darussalam Showroom: Tel: 00966-3-8692900 Fax: 00966-3-8691551 **U.A.E:** Darussalam, Sharjah U.A.E: Tel: 00971-6-5632623 Fax: 5632624 **Pakistan:** Darussalam, 50 Lower Mall, Lahore: Tel: 0092-42-724 0024 Fax: 7354072 Rahman Market, Ghazni Street Urdu Bazar Lahore Tel: 0092-42-7120054 Fax: 7320703 **U.S.A:** Darussalam, Houston P.O Box: 79194 Tx 772779 Tel: 001-713-722 0419 Fax: 001-713-722 0431 E-mail: sales@dar-us-salam.com Darussalam, New York 572 Atlantic Ave, Brooklyn New York-11217, Tel: 001-718-625 5925 **U.K:** Darussalam International Publications Ltd. 226 High Street, Walthamstow, London E17 7JH, Tel: 0044-208 520 2666 Mobile: 0044-794 730 6706 Fax: 0044-208 521 7645 Darussalam International Publications Limited Regent Park Mosque, 146 Park Road, London Nw8 7RG Tel: 0044-207 724 3363 **France:** Editions & Librairie Essalam 135, Bd de Ménilmontant- 75011 Paris Tél: 0033-01- 43 38 19 56/ 44 83 Fax: 0033-01- 43 57 44 31 E-mail: essalam@essalam.com **Australia:** ICIS: Ground Floor 165-171, Haldon St. Lakemba NSW 2195, Australia Tel: 00612 9758 4040 Fax: 9758 4030 **Malaysia:** E&D Books SDN. BHD.-321 B 3rd Floor, Suria Klcc, Kuala Lumpur City Center 50088 Tel: 00603-21663433 Fax: 459 72032 **Singapore:** Muslim Converts Association of Singapore 32 Onan Road The Galaxy Singapore- 424484 Tel: 0065-440 6924, 348 8344 Fax: 440 6724 **Sri Lanka:** Darul Kitab 6, Nimal Road, Colombo-4 Tel: 0094-1-589 038 Fax: 0094-74 722433 **Kuwait:** Islam Presentation Committee Enlightenment Book Shop P.O. Box: 1613, Safat 13017 Kuwait Tel: 00965-244 7526, Fax: 240 0057 **India:** Islamic Dimensions 56/58 Tandel Street (North) Dongri, Mumbai 4000 009, India Tel: 0091-22-3736875, Fax: 3730689 E-mail:sales@IRF.net **South Africa:** Islamic Da`wah Movement (IDM) 48009 Qualbert 4078 Durban, South Africa Tel: 0027-31-304-6883 Fax: 0027-31-305-1292 E-mail: idm@ion.co.za

﴿ مَا يُرِيدُ اللَّهُ لِيَجْعَلَ عَلَيْكُمْ

مِّنْ حَرَجٍ وَلَٰكِن يُرِيدُ لِيُطَهِّرَكُمْ

“Allâh does not want to place you in
difficulty, but He wants to
purify you. (5:6)

The basic form of purification for prayer is called *Wudû'* (ablution)
then begin *wudû'* with *Miswak* and say...

بِسْمِ اللَّهِ

Bismillâh

In the Name of Allâh

- 1. While making intention for *wudû'* pour the water on your both palms and wash those up to the wrist and run finger through the fingers.**

All actions of *Wudû'* (except for the wiping of the head and the ears)
may be performed 1, 2 or 3 times.

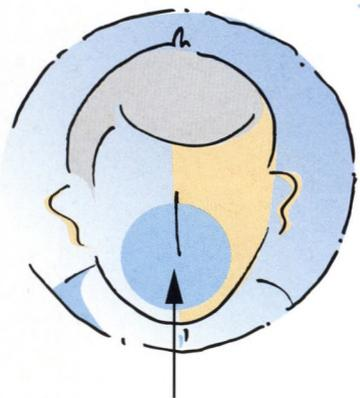
Make *Niyat*
(intention to purify
yourself in the heart)
for *Wudû'*.



Make sure no
part of your hands
is left dry.

2. Rinse mouth thoroughly, then inhale water into the nose with your right hand and clean it with your left hand.

All actions of *Wudû'* (except for the wiping of the head and the ears) may be performed 1, 2 or 3 times.



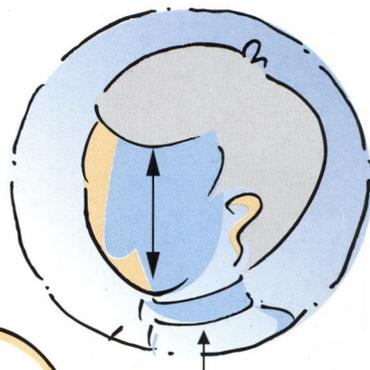
Rinse mouth using water
with your right hand and
clean the nose with your
left hand.



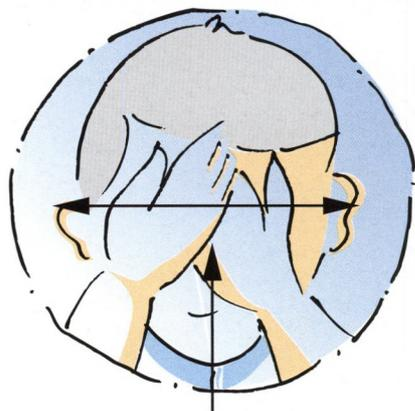
3. Wash the face completely.

All actions of *Wudû'* (except for the wiping of the head and the ears) may be performed 1, 2 or 3 times.

Make sure no part of
your face is left dry.



In length wash from the
above part of forehead
to the below of the chin.

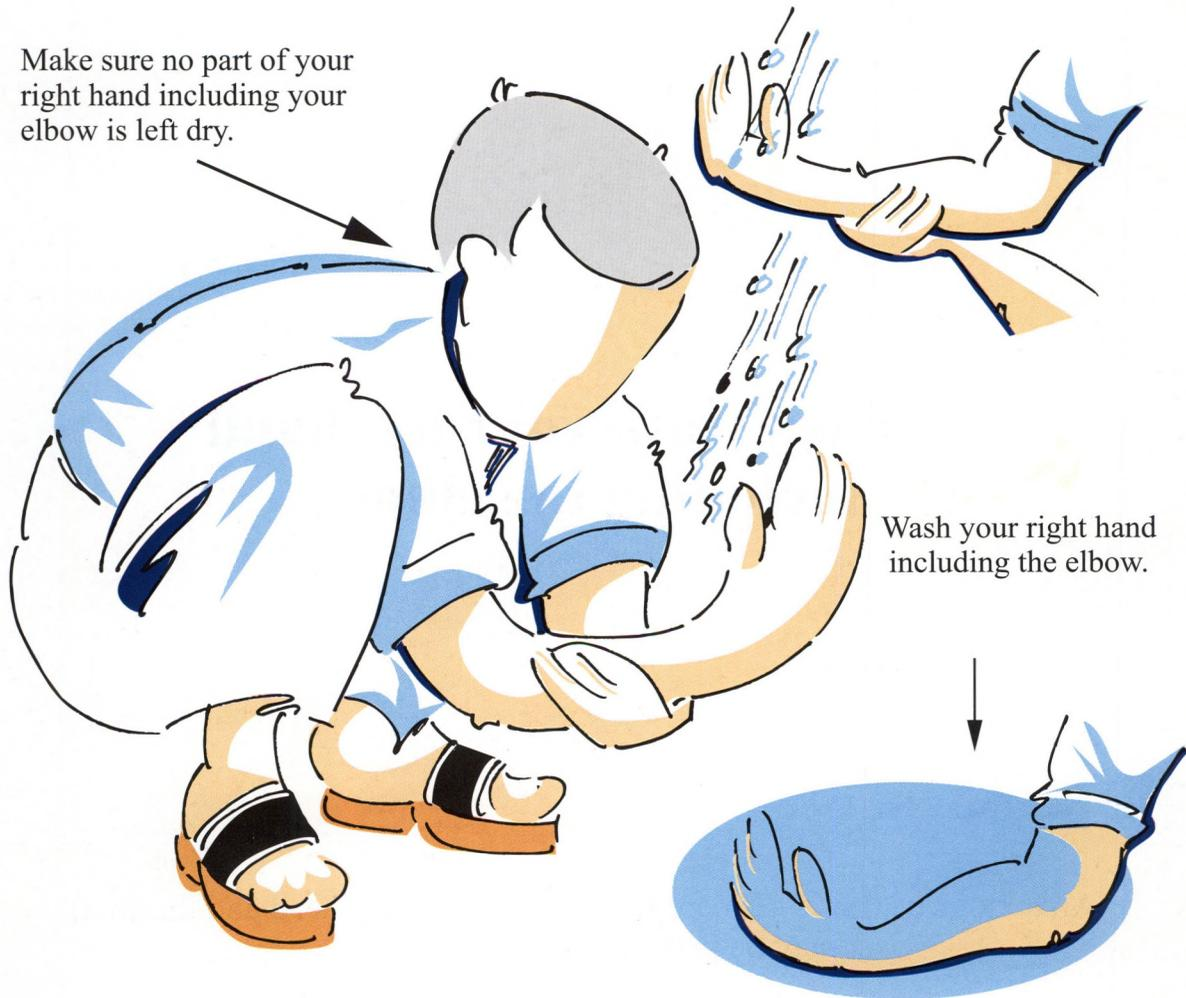


In width wash your face from
the root of ear to the root of
others ear.

4. First wash your right hand including the elbow.

All actions of *Wudû'* (except for the wiping of the head and the ears) may be performed 1, 2 or 3 times.

Make sure no part of your right hand including your elbow is left dry.



Wash your right hand including the elbow.

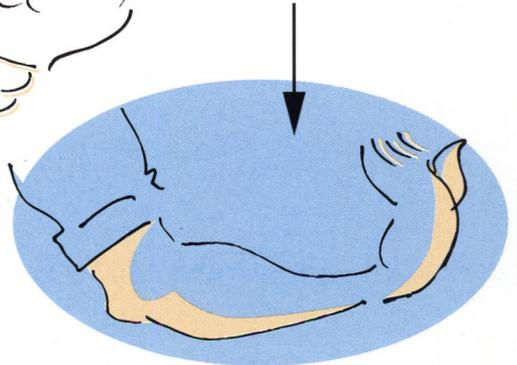
**5. Then wash your left hand
including the elbow.**

All actions of *Wudu'* (except for the wiping of the head and the ears)
may be performed 1, 2 or 3 times.

Make sure no part of your left hand including your elbow is left dry.



Wash your left hand including the elbow.



**6. Wipe both your wet hands
over your head, from front**

(Forehead)

to the back

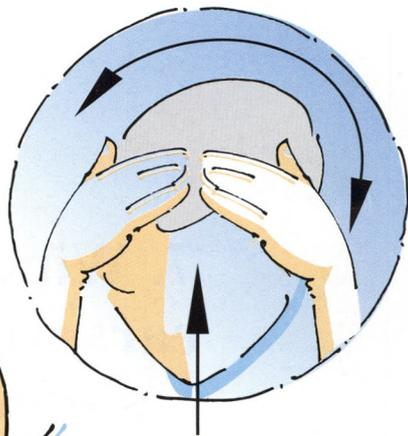
(Nape of your neck)

**and from back to
the front**

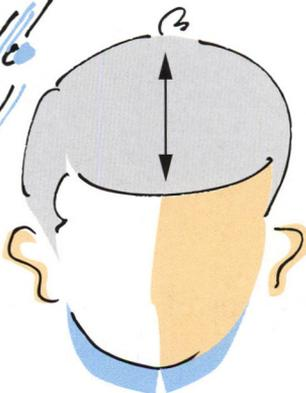
(Once Only)

All actions of *Wudû'* (except for the wiping of the head and the ears)
may be performed 1, 2 or 3 times.

Wipe your head with both your wet hands.



From front to back
and back to front.

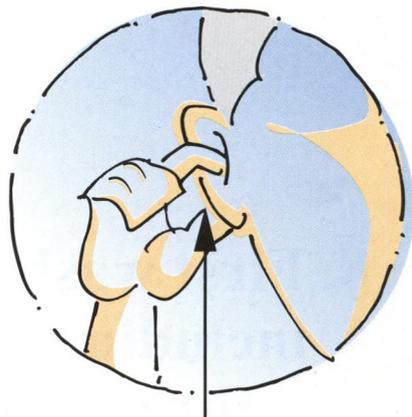


7. Wipe inside of your both ears with your index finger and outside of both ears with your thumb finger.

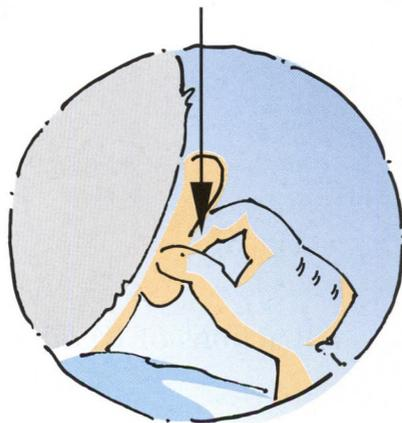
(Once Only)

All actions of *Wudû'* (except for the wiping of the head and the ears) may be performed 1, 2 or 3 times.

Wipe your ears using
the same wet hands
that wiped your head.



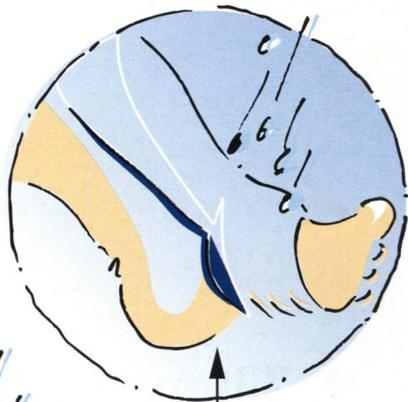
Wipe the inside with
your index finger and the
outside with your thumb.



8. First wash your right foot thoroughly including the ankles and run finger through the fingers of foot with little finger of left hand from above to below.

All actions of *Wudû'* (except for the wiping of the head and the ears) may be performed 1, 2 or 3 times

Make sure no part of the right foot including the ankles is left dry.

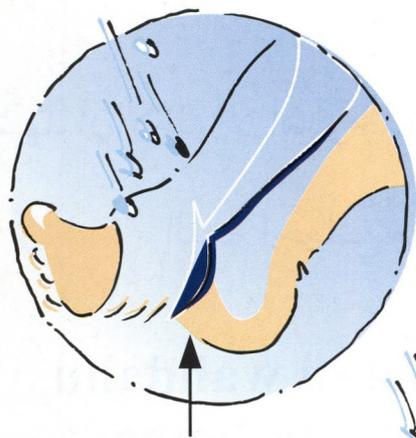


Wash in between the toes and run finger through the fingers of foot with your little finger of left hand.



9. Then wash your left foot thoroughly including the ankles and run finger through the fingers of foot with the little finger from above to below.

All actions of *Wudû'* (except for the wiping of the head and the ears) may be performed 1, 2 or 3 times.



Wash in between the toes, and run finger through the fingers of foot with your little finger of left hand.



Make sure no part of the left foot including the ankles is left dry.



Du‘â’ after Wudû’

أَشْهَدُ أَنْ لَا إِلَهَ إِلَّا اللَّهُ وَحْدَهُ لَا شَرِيكَ لَهُ وَأَشْهَدُ أَنَّ مُحَمَّدًا عَبْدُهُ وَرَسُولُهُ.
اللَّهُمَّ اجْعَلْنِي مِنَ التَّوَّابِينَ وَاجْعَلْنِي مِنَ الْمُتَطَهِّرِينَ.

**’Ashhadu ’an lâ ’ilâha ’illallâhu wahdahu
lâ shareeka lahu, wa ’ashhadu ’anna
Muhammadan ‘abduhu wa Rasooluhu.**

**Allâhummaj‘alnî minat-tawwâbeena
waj‘alnî minal-mutatahhireen.**

*I testify that there is no deity worthy of worship except Allâh alone and
I testify that Muhammad ﷺ is his slave and his Messenger. (Muslim)*

*O Allâh make me among those who repent and make me
among those who keep (themselves) pure. (Tirmidhi)*

What nullifies *Wudû'*

- 1. Passing wind, urine, excrement**
- 2. Deep Sleep.**
- 3. Touching private parts without any cover.**
- 4. Eating camel's meat.**
- 5. Loss of one's senses due to fainting or madness.**

When in doubt do not renew the *Wudû'* unless you are absolutely sure that your *Wudû'* has become invalid.

Whenever water is not available or water is just enough for drinking or the water is unhealthy, in such situation *Tayammum* (Dry ablution) can be performed

Make *Niyat* (intention to purify yourself in the heart) then start by

saying

بِسْمِ اللّٰهِ

Bismillâh

In the Name of Allâh

1. Place the palm of both hands on clean earth or dust eg; wall or stone.
2. Then blow into your palms.
3. Wipe the palms of both your hands over the face.
4. In the last wipe your right palm with your left palm.
5. Make *Du 'â'*.